

ENJOY COLOURING

JH .	H. Smith Memorial School
	Photo
Name :	
Class:	Sec:
Age:	
Hobby:	· · · · · · · · · · · · · · · · · · ·
	Page 2 of 22

HOLIDAY HOMEWORK

ENGLISH :

- 1. Learn Rhymes-Page 14,18,19 Stand in front of mirror with hands in front and recite loudly.
- 2. Read aloud chapter 1,2 & 3 and learn all the exercises given in the notebook & book (Sam the fat cat).
- 3. Revise and do written practice of an article (A,An & The) from the book (English grammar smart learner)

MATHS :

- 1. Learn number names 1 to 20
- 2. Practice backward counting from 20 to 1 in your practice notebook.
 - Walk forward and count 1 20.Walk backward and count 20-1.
 - Touch your toes 1-20 times.
 - Bend, hop, skip, jump, Roll on bed/floor 20-1 times.
 - Sit in yogic position and breath in and out, count 1-20, 20 1
- 3. Practice number counting from 1 to 200 in your practice notebook.
- 4. Maths number fun book page no.10-15

HINDI :

1. स्वर और व्यंजन का लिखित अभ्यास करें ।


2. कविताओं का मौखिक अभ्यास करें । (Page No. 10, 15, 16, 20, 21)

 पढ़ाए गए पाठों का मौखिक और लिखित अभ्यास करें। (तीन और चार अक्षर वाले शब्द,) हिन्दी स्वर ज्ञान पुस्तिका से।

ART AND CRAFT : Learn to create a book of Art and Craft Drawing Book Page No. 6 to 15

Nature study-

• Revise & do written practice of lesson My Family & Sense Organs from the notebook and book.



Enjoy Colouring

Page 5 of 22

<u>Activity</u>

Visit to a garden, park or any natural place that you like.

- Collect leaves and flowers.
- Observe different types of animals.
- Observe weather of that place.
- Create art work inspired by nature. Answer the following question based on above activity.

What color are leaves typically during the summer? 1.

Ans. _____2. What do bees collect from flowers?

Ans. _____

3. How many legs does a spider have?

Ans._____.

4. What do you call a baby cow?

Ans._____

5. What do we use to measure the temperature outside? ____ Ans.____

6. Which animal says "meow"?

Ans. _____

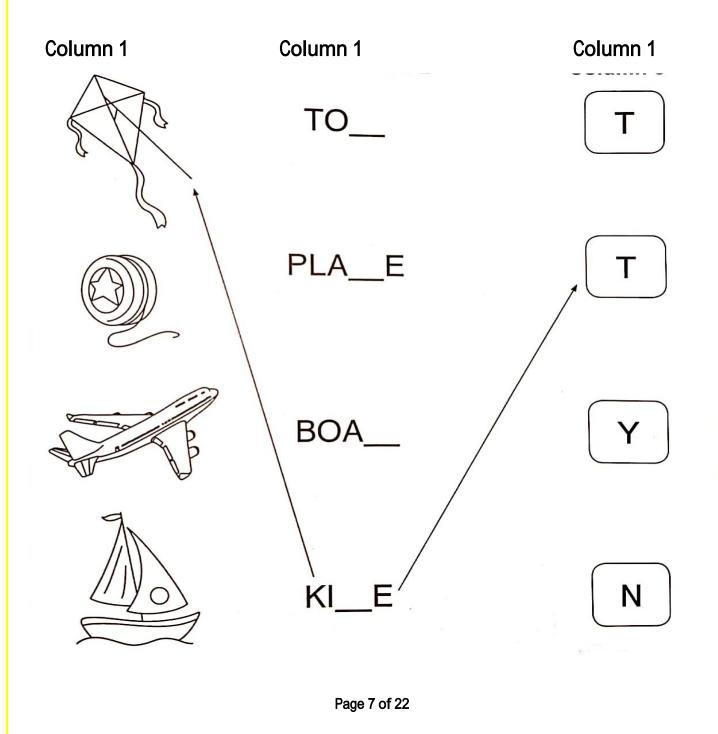
7. What do birds use to fly?

Ans._____.8. What do you call the white, fluffy stuff that falls from the sky in winter?

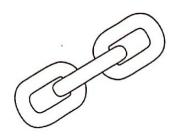
Ans._____

ENGLISH HOLIDAY HOMEWORK

Match the picture in column 1 with its name in column 2. Also find the missing letter from column 3. One has been done for you.



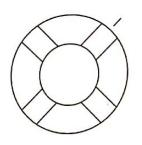
Match the rhyming words.












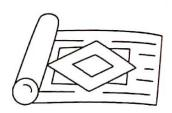













rug






rain


Count the rhyming words in the rhyme. Circle them and then write them in the blank space given below.



Add 'an' after every given letter and make some meaningful words. One of them has been done for you. Add picture cutouts or draw the picture for some of the new words.



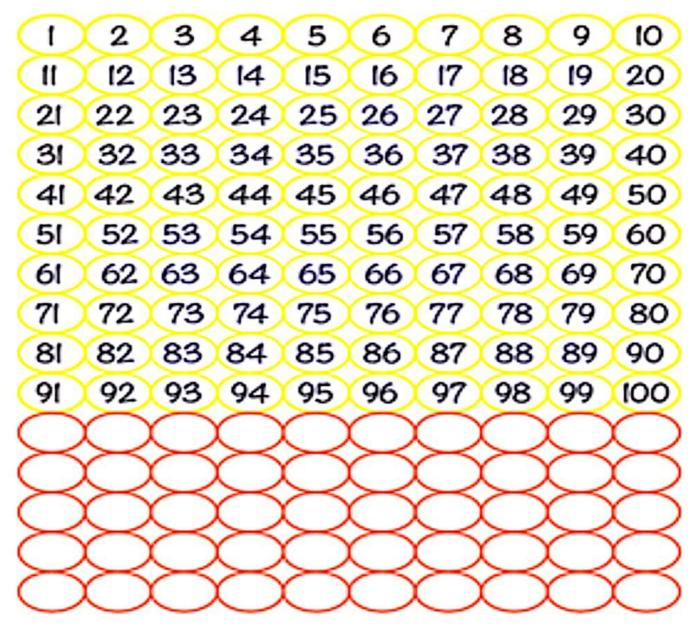
Identify and say the name of the pictures aloud. Choose the correct beginning letter and circle it.



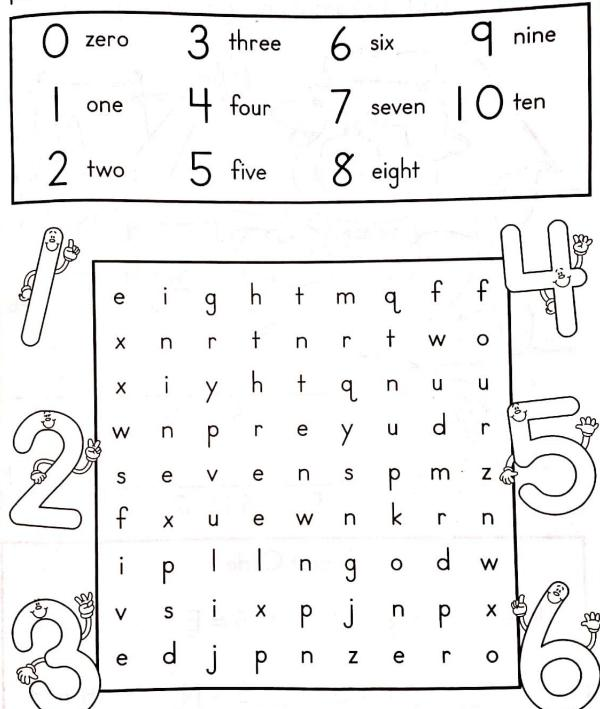
MATHS HOLIDAY HOMEWORK

COUNTING 1 TO 150


Use this chart to keep you count past 100.Fill in the missing numbers starting with 101.




Circle the number words from the word box in the puzzle below.



Write the correct number names with the help of clue box given below.




Write the missing number as you count backward from 20 to 1:



NATURE STUDY HOLIDAY HOMEWORK

Look at the picture given below. Colour the picture and write the name of your grandparents.




Different foods have different tastes. Look at some of the food pictures in the box and make a smiley in front of those you like to eat.

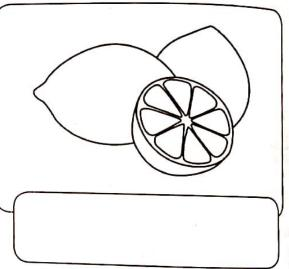
A. Strawberry


B. Lemon

C. Bitter Gourd

D. Potato Chips







Read the poem and count how many times do the words head, shoulders, knees and toes appear in it.

Head and shoulders knees and toes

Knees and toes

Head and shoulders knees and toes

Knees and toes

And eyes and ears

And mouth and nose

Head and shoulders knees and toes

Knees and toes

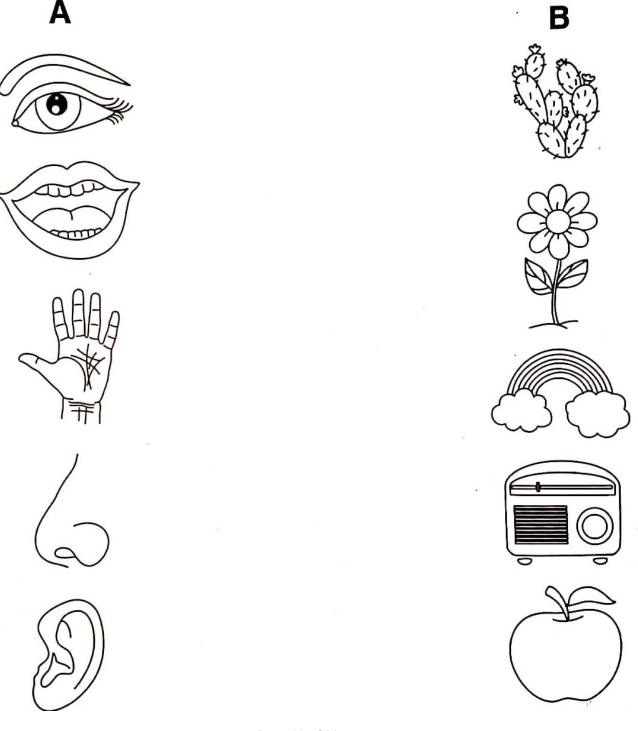
Head:

Knees:

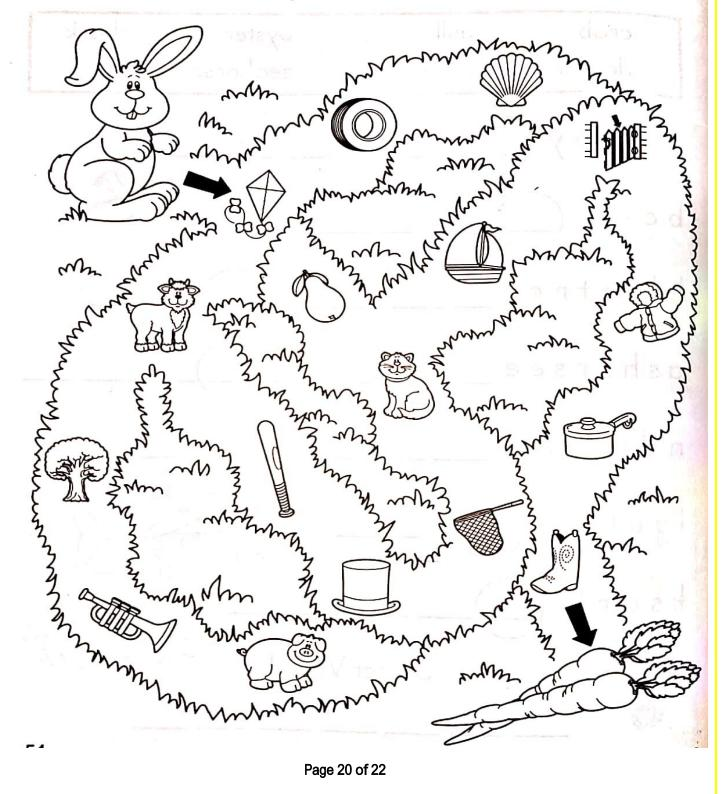
Shoulders:

Toes:

 $_{\mbox{in column}}$ A sense organs in column A, used to sense the things $_{\mbox{in column}}$ B.



Draw a line along the path with pictures whose names end with the t sound to help the rabbit find the carrot.



Find and circle the two candies that are the same. Colour the picture.



Connect the dots 1 - 15 to complete the picture. Start at the \bigstar . Colour the picture.

